SECULAR EVOLUTION AND THE GROWTH OF PSEUDOBULGES IN DISK GALAXIES

John Kormendy and Mark E. Cornell¹

Abstract

Galactic evolution is in transition from an early universe dominated by hierarchical clustering to a future dominated by secular processes. These result from interactions involving collective phenomena such as bars, oval disks, spiral structure, and triaxial dark halos. A detailed review is in Kormendy & Kennicutt (2004). This paper provides a summary illustrated in part with different galaxies.

Figure 2 summarizes how bars rearrange disk gas into outer rings, inner rings, and galactic centers, where high gas densities feed starbursts. Consistent with this picture, many barred and oval galaxies are observed to have dense central concentrations of gas and star formation. Measurements of star formation rates show that bulge-like stellar densities are constructed on timescales of a few billion years. We conclude that secular evolution builds dense central components in disk galaxies that look like classical – that is, merger-built – bulges but that were made slowly out of disk gas. We call these pseudobulges.

Many pseudobulges can be recognized because they have characteristics of disks -(1) flatter shapes than those of classical bulges, (2) correspondingly large ratios of ordered to random velocities, (3) small velocity dispersions σ with respect to the Faber-Jackson correlation between σ and bulge luminosity, (4) spiral structure or nuclear bars, (5) nearly exponential brightness profiles, and (6) starbursts. These structures occur preferentially in barred and oval galaxies in which secular evolution should be most rapid. Thus a variety of observational and theoretical results contribute to a new paradigm of secular evolution that complements hierarchical clustering.

Keywords: Galaxy dynamics, galaxy structure, galaxy evolution

1. Transition From Classical Bulges Built by Hierarchical Clustering to Pseudobulges Built by Secular Evolution

The relative importance of different processes of galactic evolution (Fig. 1) is changing as the universe expands. Rapid processes that happen in discrete events are giving way to slow, ongoing processes. Hierarchical clustering that builds classical bulges is giving way to the secular growth of pseudobulges.

¹Department of Astronomy, University of Texas, Austin, TX, USA

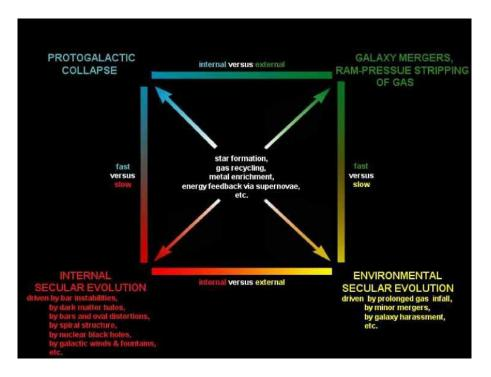


Figure 1. Morphological box (Zwicky 1957) of processes of galactic evolution. Updated from Kormendy (1982a), this figure is from Kormendy & Kennicutt (2004). Processes are divided vertically into fast (top) and slow (bottom). Fast evolution happens on a free-fall timescale, $t_{\rm ff} \sim (G\,\rho)^{-1/2}$; ρ is the density of the object produced and G is the gravitational constant. Slow means many galaxy rotation periods. Processes are divided horizontally into ones that happen internally in one galaxy (left) and ones that are driven by environmental effects such as galaxy interactions (right). The processes at center are aspects of all types of galaxy evolution. This paper reviews the internal and slow processes at lower-left.

Galactic evolution studies over the past 25 years show convincingly that hierarchical clustering (see White 1997 and Steinmetz 2001 for reviews) and mergers (Toomre 1977a, see Schweizer 1990 for a review) built and continue to build elliptical galaxies and elliptical-like classical bulges of disk galaxies. As the universe expands and as galaxy clusters virialize and acquire large velocity dispersions, mergers get less common (Toomre 1977a; Le Fevre et al. 2000; Conselice et al. 2003). Very flat disks in pure disk galaxies show that at least some galaxies have suffered no major merger violence since disk star formation began (see Freeman 2000 for a review). Therefore there has been time to reshape galaxies via the interactions of individual stars or gas clouds with collective phenomena such as bars, oval distortions, spiral structure, and triaxial dark matter halos. These secular processes are reviewed in Kormendy (1993) and in Kormendy & Kennicutt (2004). This paper provides a summary.

2. Secular Evolution of Barred Galaxies

Why do we think that secular evolution is happening? The observational evidence is discussed in § 4, but the story begins with the forty-year history of simulations of the response of gas to bars. Figure 2 illustrates this response and how well it accounts for barred galaxy morphology. The angular momentum transfer from bar to disk that makes the bar grow also rearranges disk gas into outer rings near outer Lindblad resonance (O in the figure at upper-left), inner rings near bar corotation (C), and dense concentrations of gas near the center.

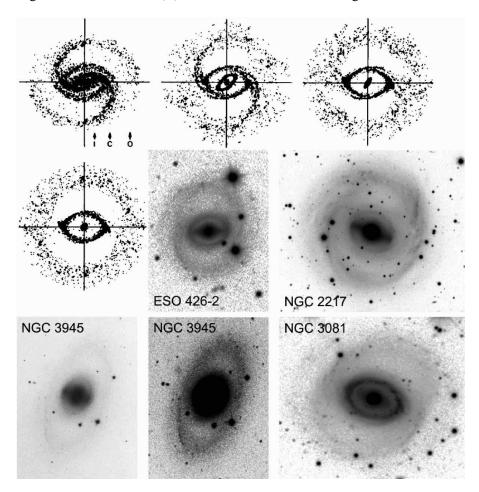


Figure 2. Evolution of gas in a rotating oval potential (Simkin, Su, & Schwarz 1980). The gas particles in this sticky-particle n-body model are shown after 2, 3, 5, and 7 bar rotations (top-left through center-left). Four SB0 or SB0/a galaxies are shown that have outer rings and a lens (NGC 3945) or an inner ring (most obvious in ESO 426-2 and in NGC 3081). Sources: NGC 3945 – Kormendy (1979); NGC 2217, NGC 3081 – Buta et al. (2004); ESO 426-2 – Buta & Crocker (1991). This figure is from Kormendy & Kennicutt (2004).

The essential features of Figure 2 are well confirmed by more recent, state-of-the-art simulations. In a particularly important paper, Athanassoula (1992) focuses on the gas shocks that are identified with dust lanes in bars. The shocks are a consequence of gravitational torques. Gas accelerates as it approaches and decelerates as it leaves the potential minimum of the bar. Therefore it piles up and shocks near the ridge line of the bar. Athanassoula finds that, if the mass distribution is centrally concentrated enough to result in an inner Lindblad resonance, then the shocks are offset in the forward (rotation) direction from the ridge line of the bar. That is, incoming gas overshoots the ridge line of the bar before it plows into the departing gas. The nearly radial dust lanes seen in bars are essentially always offset in the forward (rotation) direction. Compelling support for the identification of the shocks with these dust lanes is provided by the observation of large velocity jumps across the dust lanes (Pence & Blackman 1984; Lindblad, Lindblad, & Athanassoula 1996; Regan, Sheth, & Vogel 1999; Weiner et al. 2001; and especially Regan, Vogel, & Teuben 1997).

Shocks inevitably imply that gas flows toward the center. Because the shocks are nearly radial, the gas impacts them almost perpendicularly. Large amounts of dissipation make the gas sink rapidly. Athanassoula estimates that azimuthally averaged gas sinking rates are typically 1 km s⁻¹ and in extreme cases up to ~ 6 km s⁻¹. Because 1 km s⁻¹ = 1 kpc $(10^9 \text{ yr})^{-1}$, the implication is that most gas in the inner part of the disk finds its way to the vicinity of the center over the course of several billion years, if the bar lives that long.

Crunching gas likes to make stars. Expectations from the Schmidt (1959) law are consistent with observations of enhanced star formation, often in substantial starbursts near the center. Examples are shown in Figure 3. Most of these are barred galaxies illustrated in Sandage & Bedke (1994). NGC 4736 is a prototypical unbarred oval galaxy. It is included to illustrate the theme of the next section that barred and oval galaxies evolve similarly.

Kormendy & Kennicutt (2004) compile gas density and star formation rate (SFR) measurements for 20 nuclear star-forming rings. The SFR densities are 1-3 orders of magnitude higher than the SFR densities averaged over galactic disks. Gas densities are correspondingly high: nuclear star-forming rings lie on the extrapolation of the Schmidt law, SFR \propto (gas density)^{1.4}. The BIMA Survey of Nearby Galaxies (SONG) (Regan et al. 2001) shows that molecular gas densities follow stellar light densities, especially in barred and oval galaxies, even where the stellar densities rise toward the center above the inward extrapolation of an exponential fitted to the outer disk. Since star formation rates rise faster than linearly with gas density, this guarantees that the observed pseudobulges will grow in density faster than their associated disks. That is, pseudobulge-to-disk ratios increase with time. Growth rates to reach the observed stellar densities are a few billion years.




Figure 3. Nuclear star formation rings in barred and oval galaxies. Sources: NGC 4314 – Benedict et al. (2002); NGC 4736 – NOAO; NGC 1326 – Buta et al. (2000) and Zolt Levay (STScI); NGC 1512 – Maoz et al. (2001); NGC 6782 – Windhorst et al. (2002) and the Hubble Heritage Program. This figure is from Kormendy & Kennicutt (2004).

3. Secular Evolution of "Unbarred" Galaxies

How general are the results of Section 2? There are four reasons why we suggest that secular evolution and pseudobulge building are important in more than the $\sim 1/3$ of all disk galaxies that look barred at optical wavelengths:

- 1 As emphasized at this conference, near-infrared images penetrate dust absorption and are insensitive to the low-M/L frosting of young stars in galaxy disks. They show us the old stars that trace the mass distribution. They reveal that bars are hidden in many galaxies that look unbarred in the optical (Block & Wainscoat 1991; Spillar et al. 1992; Mulchaey & Regan 1997; Mulchaey et al. 1997; Seigar & James 1998; Knapen et al. 2000; Eskridge et al. 2000, 2002; Block et al. 2001; Laurikainen & Salo 2002; Whyte et al. 2002). About two-thirds of all spiral galaxies look barred in the infrared. Measures of bar strengths based on infrared images (Buta & Block 2001; Block et al. 2001; Laurikainen & Salo 2002) should help to tell us the consequences for secular evolution.
- 2 Many unbarred galaxies are globally oval. Ovals are less elongated than bars – typical axial ratios are ~ 0.85 compared with ~ 0.2 for bars – but more of the disk mass participates in the nonaxisymmetry. Strongly oval galaxies can be recognized independently by photometric criteria (Kormendy & Norman 1979; Kormendy 1982a) and by kinematic criteria (Bosma 1981a, b). Brightness distributions: The disk consists of two nested ovals, each with a shallow surface brightness gradient interior to a sharp outer edge. The inner oval is much brighter than the outer one. The two "shelves" in the brightness distribution have different axial ratios and position angles, so they must be oval if they are coplanar. But the flatness of edge-on galaxies shows that such disks are oval, not warped. Kinematics: Velocity fields in oval disks are symmetric and regular, but (1) the kinematic major axis twists with radius, (2) the optical and kinematic major axes are different, and (3) the kinematic major and minor axes are not perpendicular. Twists in the kinematic principal axes are also seen when disks warp, but Bosma (1981a, b) points out that warps happen at larger radii and lower surface brightnesses than ovals. Also, observations (2) and (3) imply ovals, not warps. Kormendy (1982a) shows that the photometric and kinematic criteria for recognizing ovals are in excellent agreement.

Oval galaxies are expected to evolve similarly to barred galaxies. Many simulations of the response of gas to "bars" assumed that all of the potential is oval rather than that part of the potential is barred and the rest is not. NGC 4736 is a prototypical oval with strong evidence for secular evolution (Figures 3 and 6 here; Kormendy & Kennicutt 2004).

3 Bars commit suicide by transporting gas inward and building up the central mass concentration (Hasan & Norman 1990; Freidli & Pfenniger 1991; Friedli & Benz 1993; Hasan, Pfenniger, & Norman 1993; Norman, Sellwood, & Hasan 1996; Heller & Shlosman 1996; Berentzen et al. 1998; Sellwood & Moore 1999). Norman et al. (1996) grew a point mass at the center of an *n*-body disk that previously had formed a bar. As they turned on the point mass, the bar amplitude weakened. Central masses of 5–7% of the disk mass dissolved the bar completely. Shen & Sellwood (2004) find that central masses with small radii, like supermassive black holes, destroy bars more easily than ones with radii of several hundred parsecs, like pseudobulges. A bar can tolerate a soft central mass of 10% of the disk mass. Observations suggest that still higher central masses can be tolerated when the bar gets very nonlinear. The implication is this: Even if a disk galaxy does not currently have a bar, bar-driven secular evolution may have happened in the past.

4 Late-type, unbarred, but global-pattern spirals are expected to evolve like barred galaxies, only more slowly. Global spirals are density waves that propagate through the disk (Toomre 1977b). In general, stars and gas revolve around the center faster than the spiral arms, so they catch up to the arms from behind and pass through them. As in the bar case, the gas accelerates as it approaches the arms and decelerates as it leaves them. Again, the results are shocks where the gas piles up. This time the shocks have a spiral shape. They are identified with the dust lanes on the concave side of the spiral arms (Figure 4). Gas dissipates at the shocks, but it does so more weakly than in barred galaxies, because the gas meets the shock obliquely. Nevertheless, it sinks. In early-type spirals with big classical bulges, the spiral structure stops at an ILR at a large radius. The gas may form some stars there, but since the bulge is already large, the relative contribution of secular evolution is likely to be minor. In latetype galaxies, the spiral structure extends close to the center. Sinking gas reaches small radii and high densities. We suggest that star formation then contributes to the building of pseudobulges. Moreover, late-type galaxies have no classical bulges. So secular growth of pseudobulges can most easily contribute a noticeable part of the central mass concentration precisely in the galaxies where the evolution is most important.

M 51 and NGC 4321 (Figure 4) are examples of nuclear star formation in unbarred galaxies. Their exceedingly regular spiral structure and associated dust lanes wind down close to the center, where both galaxies have bright regions of star formation (e.g., Knapen et al. 1995a, b; Sakamoto et al. 1995; Garcia-Burillo et al. 1998). They are examples of secular evolution in galaxies that do not show prominent bars or ovals.




Figure 4. Nuclear star formation in the unbarred galaxies M 51 and NGC 4321 (M 100). Dust lanes on the trailing side of the global spiral arms reach in to small radii. As in barred spirals, they are are indicative of gas inflow. Both galaxies have concentrations of star formation near their centers that resemble those in Figure 3. These images are from the Hubble Space Telescope and are reproduced here courtesy of STScI.

4. The Observed Properties of Pseudobulges

Kormendy (1982a, b) suggested that what we now call pseudobulges were built by secular inward gas transport and star formation. Combes & Sanders (1981) suggested that boxy bulges formed from bars that heat themselves in the axial direction. Pfenniger & Norman (1990) discuss both processes. These themes – dissipational and dissipationless, secular pseudobulge building – have persisted in the literature ever since (see Kormendy & Kennicutt 2004).

How can we tell whether a "bulge" formed by these processes? Fortunately, pseudobulges retain enough memory of their disky origin so that the best examples are recognizable. Structural features that indicate a disky origin include nuclear bars, nuclear disks, nuclear spiral structure, boxy bulges, exponential bulges, and central star formation (Figures 3 and 4). We consider all of these to be features of pseudobulges, because the evidence is that all of them are built secularly out of disk material. Similarly, global spiral structure, flocculent spiral structure, and no spiral structure in S0 galaxies are all features of disks. In addition, pseudobulges are more dominated by rotation and less dominated by random motions than are classical bulges and ellipticals.

Spectacular progress in recent years has come from *HST* imaging surveys. We begin with these surveys. To make data available on more galaxies, we also provide a detailed discussion of two galaxies, NGC 4371 and NGC 3945, that are different from the ones discussed in Kormendy & Kennicutt (2004).

4.1 Embedded Disks: Spiral Structure, Star Formation

Renzini (1999) states the definition of a bulge: "It appears legitimate to look at bulges as ellipticals that happen to have a prominent disk around them [and] ellipticals as bulges that for some reason have missed the opportunity to acquire or maintain a prominent disk." Our paradigm of galaxy formation is that bulges and ellipticals both formed via galaxy mergers (e.g., Toomre 1977a; Steinmetz & Navarro 2002, 2003), a picture that is well supported by observations (see Schweizer 1990 for a review). But as observations improve, we discover more and more features that make it difficult to interpret every example of what we used to call a "bulge" as an elliptical living in the middle of a disk. Carollo and collaborators find many such galaxies in their HST snapshot survey of 75, S0-Sc galaxies observed with WFPC2 in V band (Carollo et al. 1997, 1998; Carollo & Stiavelli 1998; Carollo 1999) and a complementary survey of 78 galaxies observed with NICMOS in H band (Carollo et al. 2001, 2002; Seigar et al. 2002). Figure 5 shows examples. These are Sa-Sbc galaxies, so they should contain bulges. Instead, their centers look like star-forming spiral galaxies. It is difficult to believe that, based on such images, anyone would define bulges as ellipticals living in the middle of a disk. Spiral structure happens only in a disk. Therefore these are examples of pseudobulges.




Figure 5. Sa – Sbc galaxies whose "bulges" have disk-like morphology. Each panel shows an $18'' \times 18''$ region centered on the galaxy nucleus and extracted from HST WFPC2 F606W images taken and kindly provided by Carollo et al. (1998). North is up and east is at left. Displayed intensity is proportional to the logarithm of the galaxy surface brightness.

4.2 Rotation-Dominated Pseudobulges

Figure 6, the $V_{\rm max}/\sigma - \epsilon$ diagram (Illingworth 1977; Binney 1978a, b), shows that pseudobulges (filled symbols) are more rotation-dominated than classical bulges (open symbols) which are more rotation-dominated than giant ellipticals (crosses). This is disky behavior, as follows. Seen edge-on, rotation-dominated disks have parameters that approximately satisfy the extrapolation of the oblate line to $\epsilon \geq 0.8$. Observed other than edge-on, they project well above the oblate line. In contrast, projection keeps $\epsilon \lesssim 0.6$ isotropic spheroids near the oblate line. The filled symbols therefore represent objects that contain rapidly rotating and hence disky central components. Of the most extreme cases, NGC 4736 is discussed in detail in Kormendy & Kennicutt (2004). Complementary photometric evidence for pseudobulges in NGC 3945 and NGC 4371 is discussed in the next subsection.

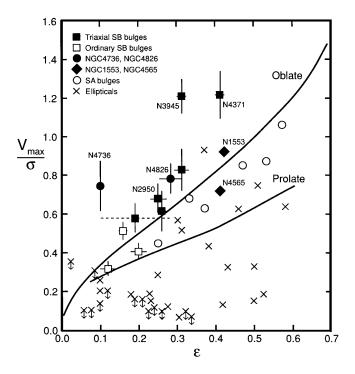


Figure 6. Relative importance of rotation and velocity dispersion: $V_{\rm max}/\sigma$ is the ratio of the maximum rotation velocity to the mean velocity dispersion interior to the half-light radius; $(V_{\rm max}/\sigma)^2$ measures the relative contribution of ordered and random motions to the total kinetic energy and hence, via the virial theorem, to the dynamical support that gives the system its ellipticity ϵ (Binney & Tremaine 1987). The "oblate" line describes oblate spheroids that have isotropic velocity dispersions and that are flattened only by rotation. The "prolate" line is one example of how prolate spheroids can rotate more slowly for a given ϵ because they are flattened partly by velocity dispersion anisotropy. This figure is from Kormendy& Kennicutt (2004).

4.3 Embedded Disks – II. Flat Pseudobulges

That some pseudobulges are essentially as flat as disks is inferred when we observe spiral structure (Figure 5), but it is observed directly in surface photometry of highly inclined galaxies (see Kormendy 1993 and Kormendy & Kennicutt 2004 for reviews). Figures 7–9 show examples.

The SB0 galaxy NGC 4371 contains one of the most rotation-dominated "bulges" in Figure 6. This result (Kormendy 1982b, 1993) already implies that NGC 4371 contains a pseudobulge.

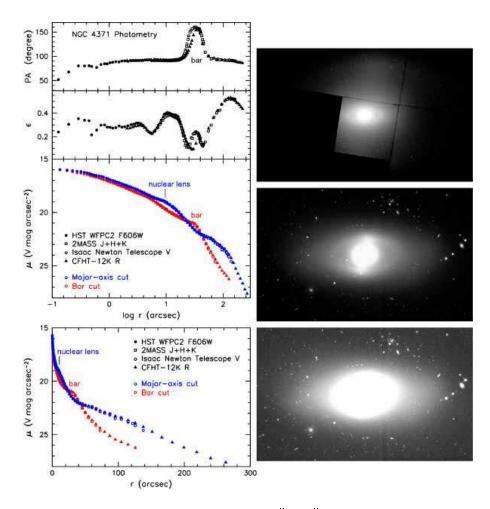


Figure 7. NGC 4371 pseudobulge – top image: $130'' \times 80''$ WFPC2 F606W image from the HST archive; middle and bottom: $406'' \times 249''$ CFHT 12K R-band images from Kormendy et al. (2004) at different logarithmic intensity stretches. North is up and east is at left. The plots show surface photometry, including brightness cuts along the major and bar axes (see the text) shifted to the V-band INT zeropoint derived using aperture photometry from Poulain (1988).

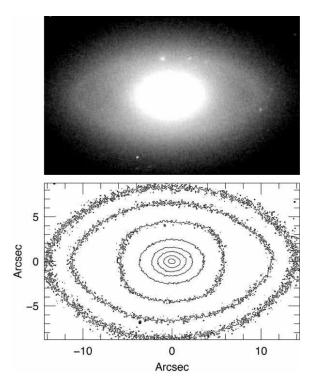


Figure 8. NGC 4371 nuclear lens. North is up and east is at left. The HST PC F606W image at the top is 28.7×17.6 . The intensity stretch is logarithmic. The bottom panel shows isophotes chosen to distinguish the high-ellipticity lens from the rounder center. The contour levels are 19.6, 19.1, 18.6, 18.0, 17.6, 17.3, 16.8, and 16.3 V mag arcsec⁻². Compare the lens in NGC 1553 (Freeman 1975; Kormendy 1984).

Photometry strengthens the evidence that the "bulge" is disky. Kormendy (1979) concluded that "the spheroid is distorted into a secondary bar; i.e., is prolate". Wozniak et al. (1995) saw this, too, but noted that it could be a projection effect due to high inclination. Based on unsharp-masked images, Erwin & Sparke (1999) conclude that NGC 4371 contains a smooth nuclear ring and identify this – in effect, if not in name – as a pseudobulge.

Figure 7 shows our photometry. The ellipticities ϵ and position angles PA are based on ellipse fits to the isophotes. However, the isophotes are far from elliptical at some radii, so the bottom two panels show brightness cuts in 25° wedges along the major and bar axes. The bar is obvious as a shelf in surface brightness and as corresponding features in the ϵ and PA profiles. Interior to the outer exponential disk shown by the major-axis cut is a steep central rise in surface brightness that would conventionally be identified as the bulge. However, its properties are distinctly not bulge-like. It contains a shelf in surface brightness with radius $r \simeq 10''$; this is shown in more detail in Figure 8.

The outer rim of a shelf looks like a ring when an image is divided by a smoothed version of itself. The shelf has the brightness profile of a lens (cf. the prototype in NGC 1553: Freeman 1975; Kormendy 1984). We interpret it as a nuclear lens. The important point is this: The nuclear lens has essentially the same apparent flattening and position angle as the outermost disk. We cannot tell from Figure 7 whether it really is a disk or whether it is thicker than a disk and therefore prolate (a nuclear bar). Rapid rotation (Figure 6) makes the disk interpretation more likely. In either case, the nuclear lens is diagnostic of a pseudobulge (see Kormendy & Kennicutt 2004 for further discussion). Photometric criteria (Figures 7 and 8) and dynamical criteria (Figure 6) for identifying pseudobulges agree very well in NGC 4371.

The same is true in NGC 3945 (Figure 9). As in NGC 4371, the bar of this SB0 galaxy is oriented almost along the apparent minor axis. Therefore, when the "bulge" at $r \simeq 10''$ looks essentially as flat as the outermost disk, there is ambiguity about whether the inner structure is flat and circular or axially thick and a nuclear bar. It was interpreted as a nuclear bar in Kormendy (1979) and in Wozniak et al. (1995) and is illustrated as such in Kormendy & Kennicutt (2004). In contrast, Erwin & Sparke (1999) interpret it as "probably intrinsically round and flat - an inner disk". Erwin et al. (2003) reach the same conclusion in a detailed photometric study. Based on ϵ and PA profiles, they also identify an "inner bar" with radius 2''. All of these features are well confirmed by our photometry (Figure 9). The main and "inner" bars are clear in the ϵ and PA profiles. The main bar also makes an obvious shelf in the bar-axis brightness cut, while the nuclear bar is so subtle that we regard it as an interpretation rather than a certainty. Our photometry is consistent with the interpretation either that the shelf at $r \simeq 10''$ in the major-axis cut is a nuclear bar (in which case the galaxy has three nested bars) or that this is a nuclear lens which is nearly circular and very flat. For the purposes of this paper, we do not have to decide between these alternatives. Either one is characteristic of a disk. Consistent with the conclusions of all of the above papers, either interpretation implies that the central rise in surface brightness above the galaxy's primary lens and outer ring is caused by a pseudobulge. This may have been added to a pre-existing classical bulge, but if so, the classical bulge dominates the light only in the central 1".5 (Figure 9; Erwin et al. 2003).

Present-day gas inflow and star-formation rates imply that dissipative secular evolution should be most important in Sbc – Sc galaxies (Kormendy & Kennicutt 2004). Classical bulges are the rule in Sas, but it is remarkable how easily one can find S0s with pseudobulges. We interpret this result as additional evidence for van den Bergh's (1976) "parallel sequence" classification, which recognizes that some S0s have smaller (pseudo)bulge-to-disk luminosity ratios than do Sa galaxies. The hint is that the secular evolution happened long ago, when the galaxies were gas-rich and before they were converted to S0s.

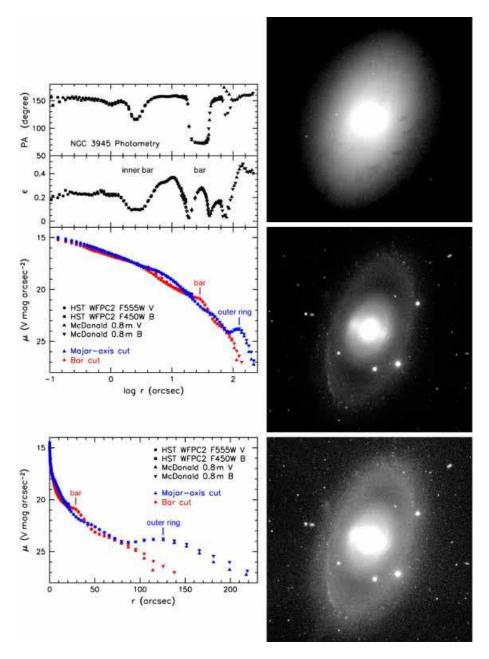


Figure 9. NGC 3945 pseudobulge – top image: $29'' \times 29''$ PC F450W image from the HST archive; middle and bottom: $6'.1 \times 6'.1$ WIYN B-band images from Buta et al. (2004) at different logarithmic intensity stretches. North is up and east is at left. The plots show ellipticity and position angle profiles from ellipse fits to the isophotes and major- and bar-axis cuts in 28° wedges. The McDonald Observatory 0.8 m telescope V-band images were zeropointed using aperture photometry from Burstein et al. (1987) and from Angione (1988). The other profiles are shifted to this zeropoint. Outer rings are usually elongated perpendicular to bars, so the apparent ellipticity of flat, circular isophotes is likely to be the one observed at the largest radii.

5. Preliminary Prescription for Recognizing Pseudobulges

We have space in this paper to review only a few features of pseudobulges. Kormendy (1993) and Kormendy & Kennicutt (2004) discuss others. In this section, we list these other features to provide a preliminary prescription for identifying pseudobulges.

Any prescription must recognize that we expect a continuum from classical, merger-built bulges through objects with some E-like and some disk-like characteristics to pseudobulges built completely by secular processes. Uncertainties are inevitable when we deal with transition objects. Keeping these in mind, a list of pseudobulge characteristics includes:

- 1 The candidate pseudobulge is seen to be a disk in images: it shows spiral structure or its apparent flattening is similar to that of the outer disk.
- 2 It is or it contains a nuclear bar (in face-on galaxies). Bars are disk phenomena; they are fundamentally different from triaxial ellipticals.
- 3 It is box-shaped (in edge-on galaxies). Box-shaped bulges are intimately related to bars; they are believed to be or to be made by edge-on bars that heated themselves in the axial direction.
- 4 It has $n \simeq 1$ to 2 in a Sersic (1968) function, $I(r) \propto e^{-K[(r/r_e)^{1/n}-1]}$, fit to the brightness profile. Here n=1 for an exponential, n=4 for an $r^{1/4}$ law, and K(n) is chosen so that radius r_e contains half of the light in the Sersic component. Nearly exponential profiles prove to be a characteristic of many pseudobulges (e. g., Andredakis & Sanders 1994; Andredakis, Peletier, & Balcells 1995; Courteau, de Jong, & Broeils 1996; Carollo et al. 2002; Balcells et al. 2003; MacArthur, Courteau, & Holtzman 2003; Kormendy & Kennicutt 2004).
- 5 It is more rotation-dominated than are classical bulges in the $V_{\rm max}/\sigma \epsilon$ diagram; e. g., $V_{\rm max}/\sigma$ is larger than the value on the oblate line.
- 6 It is a low- σ outlier in the Faber-Jackson (1976) correlation between (pseudo)bulge luminosity and velocity dispersion.
- 7 It is dominated by Population I material (young stars, gas, and dust), but there is no sign of a merger in progress.

If any of these characteristics are extreme or very well developed, it seems safe to identify the central component as a pseudobulge. The more of 1-7 apply, the safer the classification becomes.

Small bulge-to-total luminosity ratios B/T do not guarantee that a galaxy contains a pseudobulge, but if $B/T \stackrel{>}{_{\sim}} 1/3$ to 1/2, it seems safe to conclude that the galaxy contains a classical bulge.

Based on these criteria, galaxies with classical bulges include M 31, M 81, NGC 2841, NGC 3115, and NGC 4594. Galaxies with prototypical pseudobulges include NGC 3885 (Figure 5), NGC 3945 (Figures 2, 6, 9), NGC 4314 (Figure 3), NGC 4321 (Figure 4), NGC 4371 (Figures 6, 7, 8), and NGC 4736 (Figures 3, 6). The classification of the bulge of our Galaxy is ambiguous; the observation that it is box shaped strongly favors a pseudobulge, but stellar population data are most easily understood if the bulge is classical.

6. Perspective

Internal secular evolution complements environmental processes such as hierarchical clustering and harrassment in shaping galaxies. Thirty years ago, Hubble classification was in active use, but we also knew of a long list of commonly observed features in disk galaxies, including lens components, boxy bulges, nuclear bars, and central starbursts, and also a list of unique peculiar galaxies (e.g., Arp 1966) that were unexplained and not included in morphological classification schemes. Almost all these features and peculiar galaxies now have candidate explanations within one of two paradigms of galaxy evolution that originated in the late 1970s. The peculiar objects have turned out mostly to be interacting and merging galaxies. And many previously unexplained features of disk galaxies are fundamental to our understanding that galaxies evolve secularly long after the spectacular fireworks of galaxy mergers, starbursts, and their attendant nuclear activity have died down.

Acknowledgments

It is a pleasure to thank Ron Buta and Marcella Carollo for providing many of the images used in the figures. David Fisher kindly took the images of NGC 3945 with the McDonald Observatory 0.8 m telescope, and Tom Jarrett provided the star-removed 2MASS images of NGC 3945. This paper is based partly on observations made with the NASA/ESA *Hubble Space Telescope*, obtained from the data archive at the Space Telescope Science Institute. STScI is operated by AURA, Inc. under NASA contract NAS 5-26555. We also used the NASA/IPAC Extragalactic Database (NED), which is operated by JPL and Caltech under contract with NASA.

References

Andredakis, Y. C., Peletier, R. F., & Balcells, M.: 1995. MNRAS 275, 874

Andredakis, Y. C., & Sanders, R. H.: 1994. MNRAS 267, 283

Angione, R. J.: 1988, PASP 100, 469

Arp, H.: 1966, Atlas of Peculiar Galaxies, California Inst. of Technology, Pasadena

Athanassoula, E.: 1992. MNRAS 259, 345

Balcells, M., Graham, A. W., Dominguez-Palmero, L., & Peletier, R. F.: 2003, ApJ 582, L79

Benedict, G. F., et al.: 2002, AJ 123, 1411

Berentzen, I., Heller, C. H., Shlosman, I., & Fricke, K. J.: 1998, MNRAS 300, 49

Binney, J.: 1978a, MNRAS 183, 501

Binney, J.: 1978b, Comments Ap. 8, 27

Binney, J., & Tremaine, S.: 1987, Galactic Dynamics, Princeton Univ. Press, Princeton

Block, D. L., et al.: 2001, A&A 375, 761

Block D. L., & Wainscoat, R. J.: 1991, Nature 353, 48

Bosma, A.: 1981a, AJ 86, 1791

Bosma, A.: 1981b, AJ 86, 1825

Burstein, D., et al.: 1987, ApJS 64, 601

Buta, R., & Block, D. L.: 2001, ApJ 550, 243

Buta, R., Corwin, H. G., & Odewahn, S. C.: 2004, *The de Vaucouleurs Atlas of Galaxies*, Cambridge Univ. Press, Cambridge, in preparation

Buta, R., & Crocker, D. A.: 1991, AJ 102, 1715

Buta, R., Treuthardt, P. M., Byrd, G. G., & Crocker, D. A.: 2000, AJ 120, 1289

Carollo, C. M.: 1999, ApJ 523, 566

Carollo, C. M., & Stiavelli, M.: 1998, AJ 115, 2306

Carollo, C. M., Stiavelli, M., de Zeeuw, P. T., & Mack, J.: 1997, AJ 114, 2366

Carollo, C. M., et al.: 2001, ApJ 546, 216

Carollo, C. M., Stiavelli, M., & Mack, J.: 1998, AJ 116, 68

Carollo, C. M., et al.: 2002, AJ 123, 159

Combes, F., & Sanders, R. H.: 1981. A&A 96, 164

Conselice, C. J., Bershady, M. A., Dickinson, M., & Papovich, C.: 2003, AJ 126, 1183

Courteau, S., de Jong, R. S., & Broeils, A. H.: 1996, ApJ 457, L73

Erwin, P., & Sparke, L. S.: 1999, ApJ 521, L37

Erwin, P., Vega Beltran, J. C., Graham, A. W., & Beckman, J. E.: 2003, ApJ 597, 929

Eskridge, P. B., et al.: 2002, ApJS 143, 73

Eskridge, P. B., et al.: 2000, AJ 119, 536

Faber, S. M., & Jackson, R. E.: 1976, ApJ 204, 668

Freeman, K. C.: 1975, in *IAU Symposium 69, Dynamics of Stellar Systems*, ed. A. Hayli, Reidel, Dordrecht, 367

Freeman, K. C.: 2000, in *Toward a New Millennium in Galaxy Morphology*, ed. D. L. Block, I. Puerari, A. Stockton, & D. Ferreira, Kluwer, Dordrecht, 119

Friedli, D., & Benz, W.: 1993, A&A 268, 65

Friedli, D., & Pfenniger, D.: 1991, in *IAU Symposium 146, Dynamics of Galaxies and Their Molecular Cloud Distributions*, ed. F. Combes & F. Casoli, Kluwer, Dordrecht, 362

Garcia-Burillo, S., Sempere, M. J., Combes, F., & Neri, R.: 1998, A&A 333, 864

Hasan, H., & Norman, C.: 1990, ApJ 361, 69

Hasan, H., Pfenniger, D., & Norman, C.: 1993, ApJ 409, 91

Heller, C. H., & Shlosman, I.: 1996, ApJ 471, 143

Illingworth, G.: 1977, ApJ 218, L43

Knapen, J. H., et al.: 1995a, ApJ, 454, 623

Knapen, J. H., et al.: 1995b, ApJ, 443, L73

Knapen, J. H., Shlosman, I., & Peletier, R. F.: 2000, ApJ 529, 93

Kormendy, J.: 1979, ApJ 227, 714

Kormendy, J.: 1982a, in *Morphology and Dynamics of Galaxies, Twelfth Saas-Fee Course*, ed. L. Martinet & M. Mayor, Geneva Obs., Sauverny, 113

Kormendy, J.: 1982b, ApJ 257, 75

Kormendy, J.: 1984, ApJ 286, 116

Kormendy, J.: 1993, in IAU Symposium 153, Galactic Bulges, ed. H. Habing & H. Dejonghe, Kluwer, Dordrecht, 209

Kormendy, J., & Kennicutt, R. C.: 2004, ARA&A 42, in press

Kormendy, J., & Norman, C. A.: 1979, ApJ 233, 539

Kormendy, J., et al.: 2004, in preparation

Laurikainen, E., & Salo, H.: 2002, MNRAS 337, 1118

Le Fevre, O., et al.: 2000, MNRAS 311, 565

Lindblad, P. A. B., Lindblad, P. O., & Athanassoula, E.: 1996, A&A 313, 65

MacArthur, L. A., Courteau, S., & Holtzman, J. A.: 2003, ApJ 582, 689

Maoz, D., et al.: 2001, AJ 121, 3048

Mulchaey, J. S., & Regan, M. W.: 1997, ApJ 482, L135

Mulchaey, J. S., Regan, M. W., & Kundu, A.: 1997, ApJS 110, 299

Norman, C. A., Sellwood, J. A., & Hasan, H.: 1996, ApJ 462, 114

Pence, W. D., & Blackman, C. P.: 1984, MNRAS 207, 9

Pfenniger, D., & Norman, C.: 1990, ApJ 363, 391

Poulain, P.: 1988, A&AS 72, 215

Regan, M. W., et al.: 2001, ApJ 561, 218

Regan, M. W., Sheth, K., & Vogel, S. N.: 1999, ApJ 526, 97

Regan M. W., Vogel, S. N., & Teuben, P. J.: 1997, ApJ 482, L143

Renzini, A.: 1999, in *The Formation of Galactic Bulges*, ed. C. M. Carollo, H. C. Ferguson, & R. F. G. Wyse, Cambridge Univ. Press, Cambridge, 9

Sakamoto, K., et al.: 1995, AJ 110, 2075

Sandage, A., & Bedke, J.: 1994, *The Carnegie Atlas of Galaxies*, Carnegie Inst. of Washington, Washington

Schmidt, M.: 1959, ApJ 129, 243

Schweizer, F.: 1990, in *Dynamics and Interactions of Galaxies*, ed. R. Wielen, Springer, New York, 60

Seigar, M., et al.: 2002, AJ 123, 184

Seigar, M. S., & James, P. A.: 1998, MNRAS 299, 672

Sersic, J. L.: 1968, Atlas de Galaxias Australes. Obs. Astron. Univ. Nac. Cordoba, Cordoba

Sellwood, J. A., & Moore, E. M.: 1999, ApJ 510, 125

Shen, J., & Sellwood, J. A.: 2004, in Carnegie Observatories Astrophysics Series, Vol. 1: Coevolution of Black Holes and Galaxies, ed. L. C. Ho, Cambridge Univ. Press, Cambridge, in press (astro-ph/0303130)

Simkin, S. M., Su, H. J., & Schwarz, M. P.: 1980. ApJ 237, 404

Spillar, E. J., Oh, S. P., Johnson, P. E., & Wenz, M.: 1992, AJ 103, 793

Steinmetz, M.: 2001, in *Galaxy Disks and Disk Galaxies*, ed. J. G. Funes & E. M. Corsini, ASP, San Francisco, 633

Steinmetz, M., & Navarro, J. F.: 2002, NewA, 7, 155

Steinmetz, M., & Navarro, J. F.: 2003, NewA, 8, 557

Toomre A.: 1977a, in *The Evolution of Galaxies and Stellar Populations*, ed. B.M. Tinsley & R. B. Larson, Yale University Observatory, New Haven, 401

Toomre A.: 1977b, ARA&A 15, 437

van den Bergh, S.: 1976, ApJ 206, 883

Weiner, B. J., Williams, T. B., van Gorkom, J. H., & Sellwood, J. A.: 2001, ApJ 546, 916

White, S. D. M.: 1997, in *The Evolution of the Universe: Report of the Dahlem Workshop on the Evolution of the Universe*, ed. G. Borner & S. Gottlober, Wiley, New York, 227

Whyte, L. F., et al.: 2002, *MNRAS* **336**, 1281 Windhorst, R. A., et al.: 2002, *ApJS* **143**, 113

Wozniak, H., et al.: 1995, A&AS **111**, 115

Zwicky F.: 1957, Morphological Astronomy Springer, Berlin